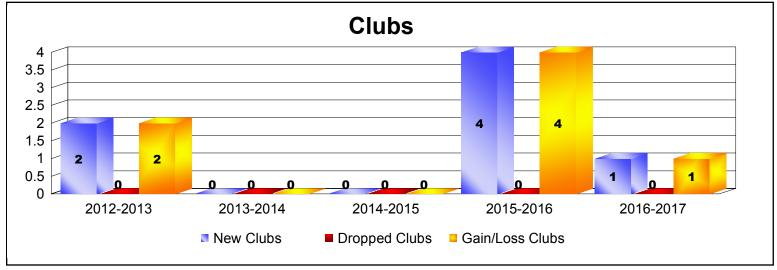
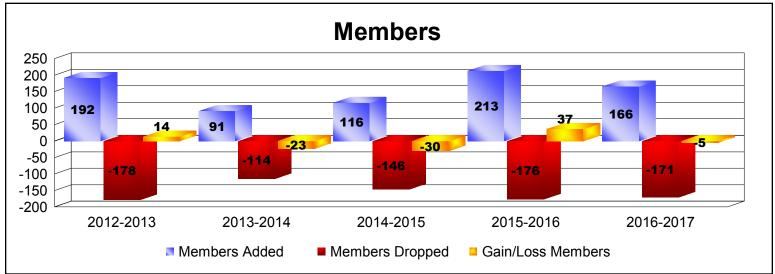
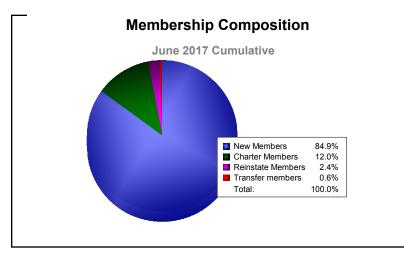
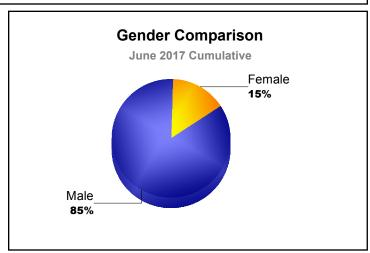
District 110CO As of June 2017 Cumulative

Year	New Clubs	Dropped Clubs	Gain/ Loss Clubs	New Members	Charter Members	Reinstate Members	Transfer Members	Total Member Added	Total Members Dropped	Gain/ Loss Members
2012-2013	2	0	2	138	41	7	6	192	-178	14
2013-2014	0	0	0	82	0	5	4	91	-114	-23
2014-2015	0	0	0	105	0	6	5	116	-146	-30
2015-2016	4	0	4	109	86	15	3	213	-176	37
2016-2017	1	0	1	141	20	4	1	166	-171	-5
Average	1	0	1	115	29	7	4	156	-157	-1









MBR0065 Page 1 of 1 7/21/2017 12:49:41PM